

# **Aluminum electrolytic capacitors**

Snap-in capacitors

Series/Type: B43509

Date: December 2016

© EPCOS AG 2016. Reproduction, publication and dissemination of this publication, enclosures hereto and the information contained therein without EPCOS' prior express consent is prohibited.

EPCOS AG is a TDK Group Company.



### Snap-in capacitors B43509

#### Compact - 105 °C

#### Long-life grade capacitors

#### **Applications**

- Frequency converters
- Solar inverters
- Uninterruptible power supplies
- Professional power supplies
- Medical appliances

#### **Features**

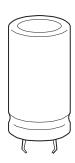
- High reliability
- High CV product, compact
- High ripple current capability
- Low ESR
- Capacitors with all insulation versions pass the needle flame test according to IEC 60695-11-5 for all flame exposure times up to 120 s
- RoHS-compatible

#### Construction

- Charge/discharge-proof, polar
- Aluminum case, fully insulated with PET or PVC
- Version with additional PET insulation cap on terminal side available for insulating the capacitor from the PCB
- Snap-in solder pins to hold component in place on PC-board
- Minus pole marking on case surface
- Minus pole not insulated from case
- Overload protection by safety vent on the base

#### **Terminals**

- Standard version with 2 terminals,2 lengths available: 6.3 and 4.5 mm
- 3 terminals to ensure correct insertion: length 4.5 mm









# Specifications and characteristics in brief

| Rated voltage V <sub>R</sub>                     | 200 450 V DC  | 200 450 V DC   |                      |                       |  |  |  |
|--|---|--|----------------------|-----------------------|--|--|--|
| Surge voltage V <sub>S</sub>                     | $1.15 \cdot V_R$ (for $V_R \le 2$                               | $1.15 \cdot V_R$ (for $V_R \le 250 \text{ V DC}$ )                                 |                      |                       |  |  |  |
|  | $1.10 \cdot V_R \text{ (for } V_R \ge 4)$                       | $1.10 \cdot V_R \text{ (for } V_R \ge 400 \text{ V DC)}$                           |                      |                       |  |  |  |
| Rated capacitance $C_R$                          | 56 2700 μF  |  |                      |                       |  |  |  |
| Capacitance tolerance                            | ±20% ≙ M  |  |                      |                       |  |  |  |
| Dissipation factor $\tan\delta$                  | $V_R \le 400 \text{ V DC: tan}$                                 | $\delta \leq 0.15$   |                      |                       |  |  |  |
| (20 °C, 120 Hz)                                  | $V_R \ge 450 \text{ V DC: tan}$                                 | $\delta \leq 0.20$   |                      |                       |  |  |  |
| Leakage current I <sub>leak</sub> (5 min, 20 °C) | $I_{leak} \le 0.3 \ \mu A \cdot \left(\frac{C_R}{\mu F}\right)$ | $\left(\frac{V_R}{V}\right)^{0.7} + 4 \mu A$                                       | 4                    |                       |  |  |  |
| Self-inductance ESL                              | Approx. 20 nH   |  |                      |                       |  |  |  |
| Useful life <sup>1)</sup>                        |   | Requirement  | ts:                  |                       |  |  |  |
| 105 °C; V <sub>R</sub> ; I <sub>AC,R</sub>       | > 3000 h  | $ \Delta C/C  \leq 2$  | 20% of initial valu  | ue                    |  |  |  |
|  |   | $\tan \delta \leq 2$   | 2 times initial spe  | ecified limit         |  |  |  |
|  |   | I <sub>leak</sub> ≤ i  | nitial specified li  | mit                   |  |  |  |
| Voltage endurance test                           |   | Post test req  | uirements:           |                       |  |  |  |
| 105 °C; V <sub>R</sub>                           | 2000 h  | $ \Delta C/C  \leq 1$  | 10% of initial valu  | ue                    |  |  |  |
|  |   | $\tan \delta \leq 1$   | 1.3 times initial s  | pecified limit        |  |  |  |
|  |   | I <sub>leak</sub> ≤ i  | nitial specified li  | mit                   |  |  |  |
| Vibration resistance                             | To IEC 60068-2-6,   |  |                      |                       |  |  |  |
| test   | Frequency range 1   |  | •                    | mplitude 0.35 mm,     |  |  |  |
|  | acceleration max. 5   |  |                      | man and to the aurent |  |  |  |
|  | Capacitor mounted surface.                                      | by its body wi   | lich is rigidly cial | mped to the work      |  |  |  |
| Characteristics at low                           | Max. impedance  | $\overline{V_R}$   | ≤ 400 V              | ≥ 420 V               |  |  |  |
| temperature                                      | ratio at 100 Hz   | $Z_{-25^{\circ}C}/Z_{20^{\circ}C}$   |                      | 4                     |  |  |  |
|  |   | $\frac{2 \cdot 25 \cdot C / 2 \cdot 20 \cdot C}{Z_{-40} \cdot C / Z_{20} \cdot C}$ |                      | 10                    |  |  |  |
|  |   | <u>40 C / 20 C</u>   | ,   0                |                       |  |  |  |
| IEC climatic category                            | To IEC 60068-1:   |  |                      |                       |  |  |  |
|  | 40/105/56 (-40 °C   |  | ays damp heat to     | est)                  |  |  |  |
| Detail specification                             | Similar to CECC 30  | 301-809  |                      |                       |  |  |  |
| Sectional specification                          | IEC 60384-4   |  |                      |                       |  |  |  |

<sup>1)</sup> Refer to chapter "General technical information, 5 Useful life" on how to interpret useful life.

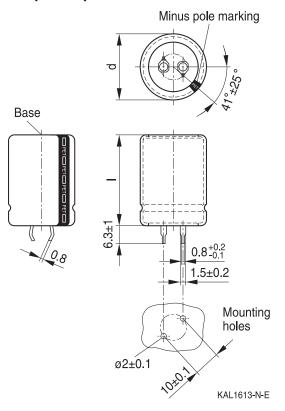




#### Compact - 105 °C

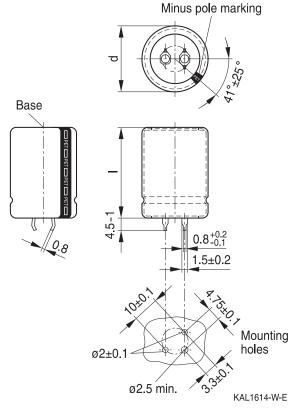
#### **Dimensional drawings**

#### **Snap-in capacitors with standard insulation (PET or PVC)**



Snap-in terminals, length  $(6.3\pm1)$  mm. Also available in a shorter version with a length of (4.5-1) mm. PET insulation is marked with "PET" on the sleeve. Safety vent on the base.

| Dimensions (mm) |     | Approx.    | Packing      |  |  |  |
|-----------------|-----|------------|--------------|--|--|--|
| d +1            | I±2 | weight (g) | units (pcs.) |  |  |  |
| 22              | 25  | 9          | 160          |  |  |  |
| 22              | 30  | 12         | 160          |  |  |  |
| 22              | 35  | 15         | 160          |  |  |  |
| 22              | 40  | 18         | 160          |  |  |  |
| 22              | 45  | 20         | 160          |  |  |  |
| 22              | 50  | 22         | 160          |  |  |  |
| 25              | 25  | 13         | 130          |  |  |  |
| 25              | 30  | 17         | 130          |  |  |  |
| 25              | 35  | 19         | 130          |  |  |  |
| 25              | 40  | 22         | 130          |  |  |  |
| 25              | 45  | 25         | 130          |  |  |  |
| 25              | 50  | 29         | 130          |  |  |  |
| 25              | 55  | 32         | 130          |  |  |  |



Snap-in capacitors are also available with 3 terminals (length (4.5-1) mm). PET insulation is marked with "PET" on the sleeve. Safety vent on the base.

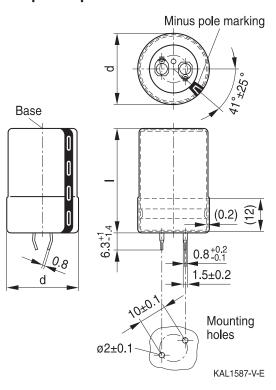
| Dimensions (mm) |     | Approx.    | Packing      |  |
|-----------------|-----|------------|--------------|--|
| d +1            | I±2 | weight (g) | units (pcs.) |  |
| 30              | 25  | 17         | 80           |  |
| 30              | 30  | 23         | 80           |  |
| 30              | 35  | 29         | 80           |  |
| 30              | 40  | 36         | 80           |  |
| 30              | 45  | 41         | 80           |  |
| 30              | 50  | 46         | 80           |  |
| 30              | 55  | 53         | 80           |  |
| 35              | 25  | 22         | 60           |  |
| 35              | 30  | 29         | 60           |  |
| 35              | 35  | 36         | 60           |  |
| 35              | 40  | 41         | 60           |  |
| 35              | 45  | 56         | 60           |  |
| 35              | 50  | 70         | 60           |  |
| 35              | 55  | 81         | 60           |  |





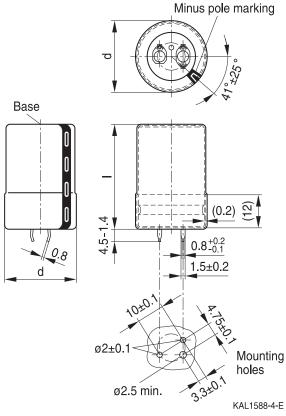


#### Snap-in capacitors with PVC insulation and PET insulation cap on terminal side



Snap-in terminals, length (6.3 + 1/-1.4) mm. Also available in a shorter version with a length of (4.5 - 1.4) mm. PET insulation cap is positioned under the insulation sleeve. Safety vent on the base.

| Dimensions (mm) |           | Approx.    | Packing      |  |
|-----------------|-----------|------------|--------------|--|
| d +1.4          | I +2.2/-2 | weight (g) | units (pcs.) |  |
| 22              | 25        | 9          | 160          |  |
| 22              | 30        | 12         | 160          |  |
| 22              | 35        | 15         | 160          |  |
| 22              | 40        | 18         | 160          |  |
| 22              | 45        | 20         | 160          |  |
| 22              | 50        | 22         | 160          |  |
| 25              | 25        | 13         | 115          |  |
| 25              | 30        | 17         | 115          |  |
| 25              | 35        | 19         | 115          |  |
| 25              | 40        | 22         | 115          |  |
| 25              | 45        | 25         | 115          |  |
| 25              | 50        | 29         | 115          |  |
| 25              | 55        | 32         | 115          |  |



Snap-in capacitors are also available with 3 terminals (length (4.5-1.4) mm). PET insulation cap is positioned under the insulation sleeve. Safety vent on the base.

| Dimensions (mm) |           | Approx.    | Packing      |  |
|-----------------|-----------|------------|--------------|--|
| d +1.4          | I +2.2/-2 | weight (g) | units (pcs.) |  |
| 30              | 25        | 17         | 80           |  |
| 30              | 30        | 23         | 80           |  |
| 30              | 35        | 29         | 80           |  |
| 30              | 40        | 36         | 80           |  |
| 30              | 45        | 41         | 80           |  |
| 30              | 50        | 46         | 80           |  |
| 30              | 55        | 53         | 80           |  |
| 35              | 25        | 22         | 60           |  |
| 35              | 30        | 29         | 60           |  |
| 35              | 35        | 36         | 60           |  |
| 35              | 40        | 41         | 60           |  |
| 35              | 45        | 56         | 60           |  |
| 35              | 50        | 70         | 60           |  |
| 35              | 55        | 81         | 60           |  |





Compact - 105 °C

### Packing of snap-in capacitors



For ecological reasons the packing is pure cardboard.

### Ordering codes for terminal styles and insulation features

### Identification in 3<sup>rd</sup> block of ordering code

| Snap-in capacitors        |                    |      |                  |  |  |  |  |
|---------------------------|--------------------|------|------------------|--|--|--|--|
| Terminal version          | Insulation version |      |                  |  |  |  |  |
|                           | PVC                | PET  | PVC plus PET cap |  |  |  |  |
| Standard terminals 6.3 mm | M000               | M060 | M080             |  |  |  |  |
| Short terminals 4.5 mm    | M007               | M067 | M087             |  |  |  |  |
| 3 terminals 4.5 mm        | M002               | M062 | M082             |  |  |  |  |

### Ordering examples:

| B43509A9107M007 | } | snap-in capacitor with short terminals and PVC insulation |
|-----------------|---|---|
| B43509A9107M062 | } | snap-in capacitor with 3 terminals and PET insulation     |

B43509A9107M080 } snap-in capacitor with standard terminals and PVC insulation with

additional PET insulation cap on terminal side



Compact - 105 °C



### Overview of available types

The capacitance and voltage ratings listed below are available in different case sizes upon request. Other voltage and capacitance ratings are also available upon request.

| V <sub>R</sub> (V DC) | 200                               | 250     | 400     | 450     |  |  |  |  |
|-----------------------|-----------------------------------|---------|---------|---------|--|--|--|--|
|                       | Case dimensions $d \times I$ (mm) |         |         |         |  |  |  |  |
| C <sub>R</sub> (μF)   |                                   |         |         |         |  |  |  |  |
| 56                    |                                   |         |         | 22 × 25 |  |  |  |  |
| 68                    |                                   |         | 22 × 25 | 22 × 30 |  |  |  |  |
| 82                    |                                   |         | 22 × 30 | 22 × 35 |  |  |  |  |
|                       |                                   |         |         | 25 × 25 |  |  |  |  |
| 100                   |                                   |         | 22 × 30 | 22 × 35 |  |  |  |  |
|                       |                                   |         | 25 × 25 | 25 × 30 |  |  |  |  |
|                       |                                   |         |         | 30 × 25 |  |  |  |  |
| 120                   |                                   |         | 22 × 35 | 22 × 40 |  |  |  |  |
|                       |                                   |         | 25 × 30 | 25 × 35 |  |  |  |  |
|                       |                                   |         |         | 30 × 25 |  |  |  |  |
| 150                   |                                   |         | 22 × 40 | 22 × 50 |  |  |  |  |
|                       |                                   |         | 25 × 30 | 25 × 40 |  |  |  |  |
|                       |                                   |         | 30 × 25 | 30 × 30 |  |  |  |  |
|                       |                                   |         |         | 35 × 25 |  |  |  |  |
| 180                   |                                   |         | 22 × 45 | 25 × 45 |  |  |  |  |
|                       |                                   |         | 25 × 35 | 30 × 35 |  |  |  |  |
|                       |                                   |         | 30 × 30 | 35 × 30 |  |  |  |  |
| 220                   |                                   | 22 × 25 | 22 × 50 | 25 × 50 |  |  |  |  |
|                       |                                   |         | 25 × 40 | 30 × 40 |  |  |  |  |
|                       |                                   |         | 30 × 30 | 35 × 30 |  |  |  |  |
|                       |                                   |         | 35 × 25 |         |  |  |  |  |
| 270                   | 22 × 25                           | 22 × 30 | 25 × 45 | 30 × 45 |  |  |  |  |
|                       |                                   | 25 × 25 | 30 × 35 | 35 × 35 |  |  |  |  |
|                       |                                   |         | 35 × 30 |         |  |  |  |  |
| 330                   | 22 × 30                           | 22 × 35 | 25 × 55 | 30 × 50 |  |  |  |  |
|                       |                                   | 25 × 30 | 30 × 40 | 35 × 40 |  |  |  |  |
|                       |                                   |         | 35 × 35 |         |  |  |  |  |
| 390                   | 22 × 30                           | 22 × 35 | 30 × 45 | 30 × 55 |  |  |  |  |
|                       | 25 × 25                           | 25 × 30 | 35 × 35 | 35 × 45 |  |  |  |  |
| 470                   | 22 × 35                           | 22 × 40 | 30 × 55 | 35 × 50 |  |  |  |  |
|                       | 25 × 30                           | 25 × 35 | 35 × 40 |         |  |  |  |  |
|                       | 30 × 25                           | 30 × 25 |         |         |  |  |  |  |





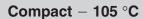
Compact - 105 °C

### Overview of available types

The capacitance and voltage ratings listed below are available in different case sizes upon request. Other voltage and capacitance ratings are also available upon request.

| 200                               | 250   | 400  | 450  |  |  |  |  |  |
|-----------------------------------|---|--|--|--|--|--|--|--|
| Case dimensions $d \times I$ (mm) |   |  |  |  |  |  |  |  |
|                                   |   |  |  |  |  |  |  |  |
| 22 × 40                           | 22 × 45   | 35 × 45  |  |  |  |  |  |  |
| 25 × 30                           | 25 × 40   |  |  |  |  |  |  |  |
| 30 × 25                           | 30 × 30   |  |  |  |  |  |  |  |
|                                   | 35 × 25   |  |  |  |  |  |  |  |
| 22 × 45                           | 25 × 45   | 35 × 55  |  |  |  |  |  |  |
| 25 × 35                           | 30 × 35   |  |  |  |  |  |  |  |
| 30 × 30                           | 35 × 30   |  |  |  |  |  |  |  |
| 35 × 25                           |   |  |  |  |  |  |  |  |
| 22 × 50                           | 25 × 50   |  |  |  |  |  |  |  |
| 25 × 40                           | 30 × 40   |  |  |  |  |  |  |  |
| 30 × 30                           | 35 × 30   |  |  |  |  |  |  |  |
| 35 × 25                           |   |  |  |  |  |  |  |  |
| 25 × 45                           | 25 × 55   |  |  |  |  |  |  |  |
| 30 × 35                           | 30 × 45   |  |  |  |  |  |  |  |
| 35 × 30                           | 35 × 35   |  |  |  |  |  |  |  |
| 25 × 55                           | 30 × 50   |  |  |  |  |  |  |  |
| 30 × 40                           | 35 × 40   |  |  |  |  |  |  |  |
| 35 × 30                           |   |  |  |  |  |  |  |  |
| 30 × 45                           | 35 × 45   |  |  |  |  |  |  |  |
| $35 \times 35$                    |   |  |  |  |  |  |  |  |
| 30 × 55                           | 35 × 50   |  |  |  |  |  |  |  |
| 35 × 40                           |   |  |  |  |  |  |  |  |
| 35 × 50                           |   |  |  |  |  |  |  |  |
| 35 × 55                           |   |  |  |  |  |  |  |  |
|                                   | Case dimensions d $22 \times 40$ $25 \times 30$ $30 \times 25$ $22 \times 45$ $25 \times 35$ $30 \times 30$ $35 \times 25$ $22 \times 50$ $25 \times 40$ $30 \times 30$ $35 \times 25$ $25 \times 45$ $30 \times 35$ $35 \times 30$ $25 \times 55$ $30 \times 40$ $35 \times 30$ $30 \times 45$ $35 \times 35$ $30 \times 55$ $35 \times 40$ $35 \times 50$ | Case dimensions d × I (mm)         22 × 40       22 × 45         25 × 30       25 × 40         30 × 25       30 × 30         35 × 25         22 × 45       25 × 45         25 × 35       30 × 35         30 × 30       35 × 30         25 × 40       30 × 40         30 × 30       35 × 30         35 × 25       25 × 55         25 × 45       25 × 55         30 × 35       30 × 45         35 × 30       35 × 35         25 × 55       30 × 50         30 × 40       35 × 40         35 × 35       35 × 45         30 × 55       35 × 50 | Case dimensions d × I (mm)         22 × 40       22 × 45       35 × 45         25 × 30       25 × 40       30 × 30         30 × 25       30 × 30       35 × 25         22 × 45       25 × 45       35 × 55         25 × 35       30 × 35       30 × 35         30 × 30       35 × 30       35 × 30         35 × 25       25 × 50       25 × 50         25 × 40       30 × 40       30 × 40         30 × 30       35 × 35       30 × 45         35 × 30       35 × 35       35 × 40         35 × 35       30 × 45       35 × 45         35 × 35       35 × 50       35 × 45 |  |  |  |  |  |







### Technical data and ordering codes

| $\overline{C_R}$          | Case           | ESR <sub>typ</sub> | ESR <sub>typ</sub> | Z <sub>max</sub> | I <sub>AC,max</sub> | I <sub>AC,max</sub> | I <sub>AC,R</sub> | Ordering code    |  |
|---------------------------|----------------|--------------------|--------------------|------------------|---------------------|---------------------|-------------------|------------------|--|
| 100 Hz                    | dimensions     | 100 Hz             | 300 Hz             | 10 kHz           | 100 Hz              | 100 Hz              | 100 Hz            | (composition see |  |
| 20 °C                     | d×I            | 20 °C              | 60 °C              | 20 °C            | 60 °C               | 85 °C               | 105 °C            | below)           |  |
| μF                        | mm             | mΩ                 | m $Ω$              | mΩ               | Α                   | Α                   | Α                 | ·                |  |
| V <sub>R</sub> = 200 V DC |                |                    |                    |                  |                     |                     |                   |                  |  |
| 270                       | 22 × 25        | 360                | 110                | 530              | 2.58                | 1.93                | 0.96              | B43509A2277M0*#  |  |
| 330                       | 22 × 30        | 290                | 90                 | 430              | 2.99                | 2.23                | 1.12              | B43509A2337M0*#  |  |
| 390                       | 22 × 30        | 260                | 85                 | 390              | 3.23                | 2.41                | 1.21              | B43509A2397M0*#  |  |
| 390                       | 25 × 25        | 270                | 95                 | 410              | 3.11                | 2.32                | 1.16              | B43509B2397M0*#  |  |
| 470                       | 22 × 35        | 210                | 65                 | 310              | 3.82                | 2.85                | 1.43              | B43509A2477M0*#  |  |
| 470                       | 25 × 30        | 210                | 75                 | 320              | 3.68                | 2.74                | 1.37              | B43509B2477M0*#  |  |
| 470                       | 30 × 25        | 220                | 85                 | 340              | 3.56                | 2.65                | 1.33              | B43509C2477M0*#  |  |
| 560                       | 22 × 40        | 170                | 55                 | 260              | 4.37                | 3.25                | 1.63              | B43509A2567M0*#  |  |
| 560                       | 25 × 30        | 190                | 70                 | 290              | 3.94                | 2.93                | 1.47              | B43509B2567M0*#  |  |
| 560                       | 30 × 25        | 200                | 85                 | 300              | 3.80                | 2.82                | 1.41              | B43509C2567M0*#  |  |
| 680                       | 22 × 45        | 150                | 50                 | 230              | 4.90                | 3.66                | 1.84              | B43509A2687M0*#  |  |
| 680                       | 25 × 35        | 160                | 55                 | 240              | 4.56                | 3.40                | 1.70              | B43509B2687M0*#  |  |
| 680                       | 30 × 30        | 160                | 65                 | 240              | 4.45                | 3.31                | 1.66              | B43509C2687M0*#  |  |
| 680                       | 35 × 25        | 180                | 85                 | 270              | 4.14                | 3.08                | 1.54              | B43509D2687M0*#  |  |
| 820                       | 22 × 50        | 120                | 40                 | 190              | 5.65                | 4.21                | 2.11              | B43509A2827M0*#  |  |
| 820                       | 25 × 40        | 130                | 45                 | 200              | 5.23                | 3.90                | 1.95              | B43509B2827M0*#  |  |
| 820                       | 30 × 30        | 140                | 65                 | 230              | 4.64                | 3.45                | 1.73              | B43509C2827M0*#  |  |
| 820                       | 35 × 25        | 170                | 90                 | 260              | 4.19                | 3.11                | 1.56              | B43509D2827M0*#  |  |
| 1000                      | 25 × 45        | 110                | 40                 | 170              | 6.03                | 4.49                | 2.25              | B43509A2108M0*#  |  |
| 1000                      | 30 × 35        | 120                | 50                 | 190              | 5.38                | 4.00                | 2.01              | B43509B2108M0*#  |  |
| 1000                      | 35 × 30        | 130                | 65                 | 200              | 5.09                | 3.78                | 2.02              | B43509C2108M0*#  |  |
| 1200                      | 25 × 55        | 90                 | 32                 | 140              | 7.08                | 5.27                | 2.64              | B43509A2128M0*#  |  |
| 1200                      | 30 × 40        | 100                | 45                 | 160              | 6.13                | 4.56                | 2.44              | B43509B2128M0*#  |  |
| 1200                      | 35 × 30        | 120                | 70                 | 190              | 5.13                | 3.81                | 2.03              | B43509C2128M0*#  |  |
| 1500                      | 30 × 45        | 80                 | 38                 | 130              | 7.05                | 5.24                | 2.80              | B43509A2158M0*#  |  |
| 1500                      | $35 \times 35$ | 95                 | 55                 | 160              | 5.98                | 4.44                | 2.37              | B43509B2158M0*#  |  |
| 1800                      | 30 × 55        | 65                 | 30                 | 110              | 8.31                | 6.19                | 3.31              | B43509A2188M0*#  |  |
| 1800                      | 35 × 40        | 80                 | 45                 | 130              | 6.80                | 5.06                | 2.70              | B43509B2188M0*#  |  |
| 2200                      | 35 × 50        | 60                 | 34                 | 100              | 8.46                | 6.29                | 3.36              | B43509A2228M0*#  |  |
| 2700                      | 35 × 55        | 55                 | 32                 | 90               | 9.17                | 6.82                | 3.64              | B43509A2278M0*#  |  |

#### Composition of ordering code

- \* = Insulation feature
  - 0 = PVC insulation
  - 6 = PET insulation
  - 8 = PVC insulation with additional PET insulation cap on terminal side
- # = Terminal style
  - 0 = snap-in standard terminals (6.3 mm)
  - 2 = snap-in 3 terminals (4.5 mm)
  - 7 = snap-in short terminals (4.5 mm)





### Compact - 105 °C

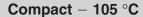
### Technical data and ordering codes

| $\overline{C_{R}}$      | Case           | ESR <sub>typ</sub> | ESR <sub>typ</sub> | Z <sub>max</sub> | I <sub>AC,max</sub> | I <sub>AC,max</sub> | I <sub>AC,R</sub> | Ordering code    |
|-------------------------|----------------|--------------------|--------------------|------------------|---------------------|---------------------|-------------------|------------------|
| 100 Hz                  | dimensions     | 100 Hz             | 300 Hz             | 10 kHz           | 100 Hz              | 100 Hz              | 100 Hz            | (composition see |
| 20 °C                   | d×I            | 20 °C              | 60 °C              | 20 °C            | 60 °C               | 85 °C               | 105 °C            | below)           |
| μF                      | mm             | mΩ                 | mΩ                 | mΩ               | Α                   | Α                   | Α                 | ,                |
| $V_{R} = 250 \text{ V}$ | / DC           |                    |                    |                  |                     |                     |                   |                  |
| 220                     | 22 × 25        | 370                | 120                | 530              | 2.41                | 1.79                | 0.90              | B43509E2227M0*#  |
| 270                     | 22 × 30        | 290                | 95                 | 410              | 2.87                | 2.13                | 1.07              | B43509E2277M0*#  |
| 270                     | 25 × 25        | 300                | 100                | 420              | 2.79                | 2.08                | 1.04              | B43509F2277M0*#  |
| 330                     | 22 × 35        | 240                | 75                 | 330              | 3.33                | 2.48                | 1.24              | B43509E2337M0*#  |
| 330                     | 25 × 30        | 240                | 80                 | 340              | 3.25                | 2.42                | 1.21              | B43509F2337M0*#  |
| 390                     | 22 × 35        | 210                | 70                 | 300              | 3.61                | 2.68                | 1.34              | B43509E2397M0*#  |
| 390                     | 25 × 30        | 220                | 75                 | 310              | 3.48                | 2.59                | 1.30              | B43509F2397M0*#  |
| 470                     | 22 × 40        | 170                | 60                 | 250              | 4.16                | 3.10                | 1.55              | B43509E2477M0*#  |
| 470                     | 25 × 35        | 170                | 60                 | 250              | 4.11                | 3.06                | 1.53              | B43509F2477M0*#  |
| 470                     | 30 × 25        | 200                | 90                 | 300              | 3.60                | 2.68                | 1.34              | B43509G2477M0*#  |
| 560                     | 22 × 45        | 150                | 50                 | 210              | 4.76                | 3.54                | 1.77              | B43509E2567M0*#  |
| 560                     | 25 × 40        | 140                | 50                 | 210              | 4.69                | 3.49                | 1.75              | B43509F2567M0*#  |
| 560                     | 30 × 30        | 160                | 70                 | 230              | 4.29                | 3.19                | 1.59              | B43509G2567M0*#  |
| 560                     | 35 × 25        | 180                | 90                 | 270              | 3.98                | 2.96                | 1.48              | B43509H2567M0*#  |
| 680                     | 25 × 45        | 120                | 45                 | 180              | 5.40                | 4.02                | 2.01              | B43509E2687M0*#  |
| 680                     | 30 × 35        | 130                | 55                 | 190              | 4.95                | 3.68                | 1.84              | B43509F2687M0*#  |
| 680                     | 35 × 30        | 140                | 70                 | 210              | 4.68                | 3.48                | 1.86              | B43509G2687M0*#  |
| 820                     | 25 × 50        | 100                | 38                 | 150              | 6.02                | 4.48                | 2.24              | B43509E2827M0*#  |
| 820                     | 30 × 40        | 110                | 45                 | 160              | 5.65                | 4.21                | 2.25              | B43509F2827M0*#  |
| 820                     | 35 × 30        | 130                | 70                 | 200              | 4.81                | 3.57                | 1.91              | B43509G2827M0*#  |
| 1000                    | 25 × 55        | 85                 | 34                 | 130              | 6.94                | 5.16                | 2.58              | B43509E2108M0*#  |
| 1000                    | 30 × 45        | 90                 | 40                 | 140              | 6.46                | 4.81                | 2.57              | B43509F2108M0*#  |
| 1000                    | $35 \times 35$ | 100                | 55                 | 160              | 5.69                | 4.23                | 2.25              | B43509G2108M0*#  |
| 1200                    | 30 × 50        | 80                 | 36                 | 120              | 7.11                | 5.29                | 2.83              | B43509E2128M0*#  |
| 1200                    | 35 × 40        | 85                 | 45                 | 130              | 6.47                | 4.81                | 2.57              | B43509F2128M0*#  |
| 1500                    | 35 × 45        | 75                 | 40                 | 120              | 7.18                | 5.34                | 2.85              | B43509E2158M0*#  |
| 1800                    | 35 × 50        | 65                 | 36                 | 100              | 8.03                | 5.97                | 3.18              | B43509E2188M0*#  |

#### Composition of ordering code

- \* = Insulation feature
  - 0 = PVC insulation
  - 6 = PET insulation
  - 8 = PVC insulation with additional PET insulation cap on terminal side
- # = Terminal style
  - 0 = snap-in standard terminals (6.3 mm)
  - 2 = snap-in 3 terminals (4.5 mm)
  - 7 = snap-in short terminals (4.5 mm)







### Technical data and ordering codes

| $\overline{C_R}$      | Case           | ESR <sub>typ</sub> | ESR <sub>typ</sub> | Z <sub>max</sub> | I <sub>AC,max</sub> | I <sub>AC,max</sub> | I <sub>AC,R</sub> | Ordering code    |
|-----------------------|----------------|--------------------|--------------------|------------------|---------------------|---------------------|-------------------|------------------|
| 100 Hz                | dimensions     | 100 Hz             | 300 Hz             | 10 kHz           | 100 Hz              | 100 Hz              | 100 Hz            | (composition see |
| 20 °C                 | d×I            | 20 °C              | 60 °C              | 20 °C            | 60 °C               | 85 °C               | 105 °C            | below)           |
| μF                    | mm             | mΩ                 | mΩ                 | mΩ               | Α                   | Α                   | Α                 | ,                |
| $V_R = 400 \text{ V}$ | / DC           |                    |                    |                  |                     |                     |                   |                  |
| 68                    | 22 × 25        | 1200               | 330                | 1700             | 1.36                | 1.02                | 0.51              | B43509A9686M0*#  |
| 82                    | 22 × 30        | 960                | 270                | 1400             | 1.55                | 1.16                | 0.58              | B43509A9826M0*#  |
| 100                   | 22 × 30        | 790                | 220                | 1200             | 1.78                | 1.33                | 0.67              | B43509A9107M0*#  |
| 100                   | 25 × 25        | 800                | 230                | 1200             | 1.80                | 1.34                | 0.67              | B43509B9107M0*#  |
| 120                   | 22 × 35        | 660                | 190                | 940              | 2.04                | 1.52                | 0.76              | B43509A9127M0*#  |
| 120                   | 25 × 30        | 660                | 190                | 950              | 2.03                | 1.52                | 0.76              | B43509B9127M0*#  |
| 150                   | 22 × 40        | 530                | 150                | 760              | 2.41                | 1.80                | 0.90              | B43509A9157M0*#  |
| 150                   | $25 \times 30$ | 530                | 160                | 770              | 2.36                | 1.76                | 0.88              | B43509B9157M0*#  |
| 150                   | 30 × 25        | 540                | 170                | 790              | 2.38                | 1.77                | 0.89              | B43509C9157M0*#  |
| 180                   | 22 × 45        | 440                | 130                | 630              | 2.77                | 2.07                | 1.04              | B43509A9187M0*#  |
| 180                   | $25 \times 35$ | 440                | 130                | 640              | 2.70                | 2.01                | 1.01              | B43509B9187M0*#  |
| 180                   | 30 × 30        | 450                | 140                | 650              | 2.70                | 2.02                | 1.01              | B43509C9187M0*#  |
| 220                   | 22 × 50        | 360                | 100                | 520              | 3.24                | 2.42                | 1.21              | B43509A9227M0*#  |
| 220                   | 25 × 40        | 360                | 110                | 530              | 3.13                | 2.33                | 1.17              | B43509B9227M0*#  |
| 220                   | 30 × 30        | 380                | 120                | 550              | 3.05                | 2.27                | 1.13              | B43509C9227M0*#  |
| 220                   | 35 × 25        | 390                | 140                | 580              | 3.02                | 2.24                | 1.12              | B43509D9227M0*#  |
| 270                   | 25 × 45        | 300                | 90                 | 430              | 3.64                | 2.72                | 1.36              | B43509A9277M0*#  |
| 270                   | 30 × 35        | 300                | 100                | 450              | 3.52                | 2.62                | 1.31              | B43509B9277M0*#  |
| 270                   | $35 \times 30$ | 320                | 110                | 460              | 3.49                | 2.60                | 1.39              | B43509C9277M0*#  |
| 330                   | 25 × 55        | 240                | 70                 | 350              | 4.28                | 3.20                | 1.60              | B43509A9337M0*#  |
| 330                   | 30 × 40        | 250                | 80                 | 370              | 4.06                | 3.02                | 1.62              | B43509B9337M0*#  |
| 330                   | $35 \times 35$ | 260                | 90                 | 380              | 4.00                | 2.98                | 1.60              | B43509C9337M0*#  |
| 390                   | 30 × 45        | 210                | 70                 | 310              | 4.58                | 3.42                | 1.83              | B43509A9397M0*#  |
| 390                   | $35 \times 35$ | 220                | 85                 | 330              | 4.35                | 3.24                | 1.73              | B43509B9397M0*#  |
| 470                   | 30 × 55        | 180                | 55                 | 260              | 5.32                | 3.97                | 2.13              | B43509A9477M0*#  |
| 470                   | 35 × 40        | 190                | 70                 | 280              | 4.95                | 3.69                | 1.97              | B43509B9477M0*#  |
| 560                   | 35 × 45        | 160                | 60                 | 240              | 5.60                | 4.17                | 2.23              | B43509A9567M0*#  |
| 680                   | 35 × 55        | 130                | 45                 | 190              | 6.53                | 4.87                | 2.61              | B43509A9687M0*#  |

#### Composition of ordering code

\* = Insulation feature

0 = PVC insulation

6 = PET insulation

8 = PVC insulation with additional PET insulation cap on terminal side

# = Terminal style

0 = snap-in standard terminals (6.3 mm)

2 = snap-in 3 terminals (4.5 mm)

7 = snap-in short terminals (4.5 mm)





### Compact - 105 °C

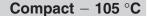
### Technical data and ordering codes

| $\overline{C_R}$ | Case                      | ESR <sub>typ</sub> | ESR <sub>typ</sub> | Z <sub>max</sub> | I <sub>AC,max</sub> | I <sub>AC,max</sub> | $I_{AC,R}$ | Ordering code    |
|------------------|---------------------------|--------------------|--------------------|------------------|---------------------|---------------------|------------|------------------|
| 100 Hz           | dimensions                | 100 Hz             | 300 Hz             | 10 kHz           | 100 Hz              | 100 Hz              | 100 Hz     | (composition see |
| 20 °C            | d×I                       | 20 °C              | 60 °C              | 20 °C            | 60 °C               | 85 °C               | 105 °C     | below)           |
| μF               | mm                        | mΩ                 | mΩ                 | mΩ               | Α                   | Α                   | Α          | ,                |
|                  | V <sub>R</sub> = 450 V DC |                    |                    |                  |                     |                     |            |                  |
| 56               | 22 × 25                   | 1700               | 450                | 2600             | 1.18                | 0.88                | 0.44       | B43509A5566M0*#  |
| 68               | 22 × 30                   | 1400               | 370                | 2100             | 1.35                | 1.01                | 0.51       | B43509A5686M0*#  |
| 82               | 22 × 35                   | 1200               | 300                | 1800             | 1.55                | 1.16                | 0.58       | B43509A5826M0*#  |
| 82               | 25 × 25                   | 1200               | 320                | 1800             | 1.56                | 1.16                | 0.58       | B43509B5826M0*#  |
| 100              | 22 × 35                   | 980                | 250                | 1500             | 1.79                | 1.34                | 0.67       | B43509A5107M0*#  |
| 100              | 25 × 30                   | 980                | 260                | 1500             | 1.79                | 1.33                | 0.67       | B43509B5107M0*#  |
| 100              | 30 × 25                   | 990                | 270                | 1500             | 1.83                | 1.37                | 0.68       | B43509C5107M0*#  |
| 120              | 22 × 40                   | 810                | 210                | 1200             | 2.06                | 1.53                | 0.77       | B43509A5127M0*#  |
| 120              | 25 × 35                   | 820                | 220                | 1200             | 2.03                | 1.52                | 0.76       | B43509B5127M0*#  |
| 120              | 30 × 25                   | 830                | 230                | 1300             | 2.05                | 1.53                | 0.76       | B43509C5127M0*#  |
| 150              | 22 × 50                   | 650                | 170                | 950              | 2.46                | 1.83                | 0.92       | B43509A5157M0*#  |
| 150              | 25 × 40                   | 650                | 170                | 960              | 2.39                | 1.79                | 0.90       | B43509B5157M0*#  |
| 150              | 30 × 30                   | 660                | 180                | 980              | 2.39                | 1.78                | 0.89       | B43509C5157M0*#  |
| 150              | 35 × 25                   | 680                | 200                | 1100             | 2.42                | 1.81                | 0.90       | B43509D5157M0*#  |
| 180              | 25 × 45                   | 540                | 140                | 800              | 2.75                | 2.05                | 1.03       | B43509A5187M0*#  |
| 180              | 30 × 35                   | 550                | 150                | 810              | 2.71                | 2.02                | 1.01       | B43509B5187M0*#  |
| 180              | 35 × 30                   | 560                | 160                | 830              | 2.74                | 2.05                | 1.10       | B43509C5187M0*#  |
| 220              | 25 × 50                   | 450                | 120                | 660              | 3.20                | 2.39                | 1.20       | B43509A5227M0*#  |
| 220              | 30 × 40                   | 450                | 120                | 670              | 3.12                | 2.33                | 1.25       | B43509B5227M0*#  |
| 220              | 35 × 30                   | 470                | 140                | 700              | 3.08                | 2.29                | 1.22       | B43509C5227M0*#  |
| 270              | 30 × 45                   | 370                | 100                | 550              | 3.61                | 2.69                | 1.44       | B43509A5277M0*#  |
| 270              | $35 \times 35$            | 380                | 120                | 570              | 3.54                | 2.64                | 1.41       | B43509B5277M0*#  |
| 330              | 30 × 50                   | 300                | 85                 | 450              | 4.17                | 3.11                | 1.66       | B43509A5337M0*#  |
| 330              | 35 × 40                   | 310                | 95                 | 470              | 4.06                | 3.02                | 1.62       | B43509B5337M0*#  |
| 390              | 30 × 55                   | 260                | 75                 | 380              | 4.74                | 3.53                | 1.89       | B43509A5397M0*#  |
| 390              | 35 × 45                   | 260                | 80                 | 400              | 4.56                | 3.40                | 1.82       | B43509B5397M0*#  |
| 470              | 35 × 50                   | 220                | 70                 | 330              | 5.19                | 3.87                | 2.07       | B43509A5477M0*#  |

### **Composition of ordering code**

- \* = Insulation feature
  - 0 = PVC insulation
  - 6 = PET insulation
  - 8 = PVC insulation with additional PET insulation cap on terminal side
- # = Terminal style
  - 0 = snap-in standard terminals (6.3 mm)
  - 2 = snap-in 3 terminals (4.5 mm)
  - 7 = snap-in short terminals (4.5 mm)







#### Useful life1)

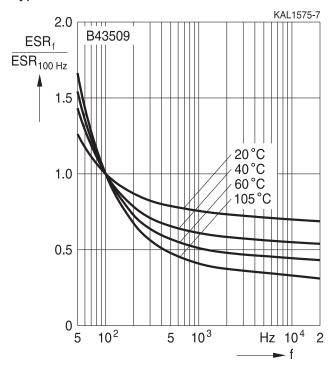
For useful life calculations, please use our web-based "AlCap Useful Life Calculation Tool", which can be found on the Internet under the following link:

http://www.epcos.com/designtools/alu\_useful\_life/Useful\_life.swf

The AlCap Useful Life Calculation Tool provides calculations of useful life as well as additional data for selected capacitor types under operating conditions defined by the user.

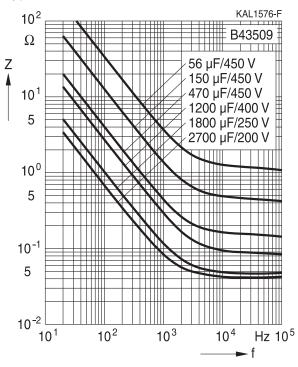
#### Frequency characteristics of ESR

Typical behavior



#### Impedance Z versus frequency f

Typical behavior at 20 °C



<sup>1)</sup> Refer to chapter "General technical information, 5 Useful life" on how to interpret useful life.





Compact - 105 °C

#### **Cautions and warnings**

#### Personal safety

The electrolytes used by EPCOS have been optimized both with a view to the intended application and with regard to health and environmental compatibility. They do not contain any solvents that are detrimental to health, e.g. dimethyl formamide (DMF) or dimethyl acetamide (DMAC).

Furthermore, some of the high-voltage electrolytes used by EPCOS are self-extinguishing.

As far as possible, EPCOS does not use any dangerous chemicals or compounds to produce operating electrolytes, although in exceptional cases, such materials must be used in order to achieve specific physical and electrical properties because no alternative materials are currently known. We do, however, restrict the amount of dangerous materials used in our products to an absolute minimum.

Materials and chemicals used in EPCOS aluminum electrolytic capacitors are continuously adapted in compliance with the EPCOS Corporate Environmental Policy and the latest EU regulations and guidelines such as RoHS, REACH/SVHC, GADSL, and ELV.

MDS (Material Data Sheets) are available on the EPCOS website for all types listed in the data book. MDS for customer specific capacitors are available upon request.

MSDS (Material Safety Data Sheets) are available for all of our electrolytes upon request.

Nevertheless, the following rules should be observed when handling aluminum electrolytic capacitors: No electrolyte should come into contact with eyes or skin. If electrolyte does come into contact with the skin, wash the affected areas immediately with running water. If the eyes are affected, rinse them for 10 minutes with plenty of water. If symptoms persist, seek medical treatment. Avoid inhaling electrolyte vapor or mists. Workplaces and other affected areas should be well ventilated. Clothing that has been contaminated by electrolyte must be changed and rinsed in water.



Compact - 105 °C



### **Product safety**

The table below summarizes the safety instructions that must be observed without fail. A detailed description can be found in the relevant sections of chapter "General technical information".

| Topic  | Safety information  | Reference<br>chapter "General<br>technical information"       |
|--|---|---|
| Polarity                                       | Make sure that polar capacitors are connected with the right polarity.  | 1 "Basic construction of aluminum electrolytic capacitors"    |
| Reverse voltage                                | Voltages of opposite polarity should be prevented by connecting a diode.  | 3.1.6 "Reverse voltage"                                       |
| Mounting position of screw-terminal capacitors | Screw terminal capacitors must not be mounted with terminals facing down unless otherwise specified.  | 11.1. "Mounting positions of capacitors with screw terminals" |
| Robustness of terminals                        | The following maximum tightening torques must not be exceeded when connecting screw terminals: M5: 2.5 Nm M6: 4.0 Nm  | 11.3 "Mounting torques"                                       |
| Mounting of single-ended capacitors            | The internal structure of single-ended capacitors might be damaged if excessive force is applied to the lead wires.  Avoid any compressive, tensile or flexural stress.  Do not move the capacitor after soldering to PC board.  Do not pick up the PC board by the soldered capacitor.  Do not insert the capacitor on the PC board with a hole space different to the lead space specified. | 11.4 "Mounting considerations for single-ended capacitors"    |
| Soldering                                      | Do not exceed the specified time or temperature limits during soldering.  | 11.5 "Soldering"  |
| Soldering, cleaning agents                     | Do not allow halogenated hydrocarbons to come into contact with aluminum electrolytic capacitors.   | 11.6 "Cleaning agents"  |
| Upper category temperature                     | Do not exceed the upper category temperature.   | 7.2 "Maximum permissible operating temperature"               |
| Passive flammability                           | Avoid external energy, e.g. fire.   | 8.1 "Passive flammability"                                    |





#### Compact - 105 °C

| Topic                                    | Safety information   | Reference<br>chapter "General<br>technical information" |
|--|--|---|
| Active flammability                      | Avoid overload of the capacitors.  | 8.2 "Active flammability"                               |
| Maintenance                              | Make periodic inspections of the capacitors.  Before the inspection, make sure that the power supply is turned off and carefully discharge the capacitors.  Do not apply excessive mechanical stress to the capacitor terminals when mounting. | 10<br>"Maintenance"                                     |
| Storage                                  | Do not store capacitors at high temperatures or high humidity. Capacitors should be stored at +5 to +35 °C and a relative humidity of ≤ 75%.   | 7.3 "Shelf life and storage conditions"                 |
|  |  | Reference chapter "Capacitors with screw terminals"     |
| Breakdown strength of insulating sleeves | Do not damage the insulating sleeve, especially when ring clips are used for mounting.   | "Screw terminals – accessories"                         |

#### Display of ordering codes for EPCOS products

The ordering code for one and the same product can be represented differently in data sheets, data books, other publications and the website of EPCOS, or in order-related documents such as shipping notes, order confirmations and product labels. The varying representations of the ordering codes are due to different processes employed and do not affect the specifications of the respective products.

Detailed information can be found on the Internet under www.epcos.com/orderingcodes.







# Symbols and terms

| Symbol               | English   | German  |
|----------------------|---|---|
| С                    | Capacitance   | Kapazität   |
| $C_R$                | Rated capacitance   | Nennkapazität   |
| $C_s$                | Series capacitance  | Serienkapazität   |
| $C_{S,T}$            | Series capacitance at temperature T                       | Serienkapazität bei Temperatur T                          |
| $C_{f}$              | Capacitance at frequency f                                | Kapazität bei Frequenz f                                  |
| d                    | Case diameter, nominal dimension                          | Gehäusedurchmesser, Nennmaß                               |
| $d_{\text{max}}$     | Maximum case diameter                                     | Maximaler Gehäusedurchmesser                              |
| ESL                  | Self-inductance   | Eigeninduktivität   |
| ESR                  | Equivalent series resistance                              | Ersatzserienwiderstand                                    |
| ESR <sub>f</sub>     | Equivalent series resistance at frequency f               | Ersatzserienwiderstand bei Frequenz f                     |
| ESR <sub>T</sub>     | Equivalent series resistance at temperature T             | Ersatzserienwiderstand bei Temperatur T                   |
| f                    | Frequency   | Frequenz  |
| 1                    | Current   | Strom   |
| I <sub>AC</sub>      | Alternating current (ripple current)                      | Wechselstrom  |
| $I_{AC,RMS}$         | Root-mean-square value of alternating current             | Wechselstrom, Effektivwert                                |
| $I_{AC,f}$           | Ripple current at frequency f                             | Wechselstrom bei Frequenz f                               |
| I <sub>AC,max</sub>  | Maximum permissible ripple current                        | Maximal zulässiger Wechselstrom                           |
| $I_{AC,R}$           | Rated ripple current                                      | Nennwechselstrom  |
| l <sub>leak</sub>    | Leakage current   | Reststrom   |
| I <sub>leak,op</sub> | Operating leakage current                                 | Betriebsreststrom   |
| 1                    | Case length, nominal dimension                            | Gehäuselänge, Nennmaß                                     |
| I <sub>max</sub>     | Maximum case length (without terminals and mounting stud) | Maximale Gehäuselänge (ohne Anschlüsse und Gewindebolzen) |
| R                    | Resistance  | Widerstand  |
| $R_{ins}$            | Insulation resistance                                     | Isolationswiderstand                                      |
| $R_{symm}$           | Balancing resistance                                      | Symmetrierwiderstand                                      |
| Т                    | Temperature   | Temperatur  |
| $\DeltaT$            | Temperature difference                                    | Temperaturdifferenz                                       |
| $T_A$                | Ambient temperature                                       | Umgebungstemperatur                                       |
| $T_C$                | Case temperature  | Gehäusetemperatur   |
| $T_B$                | Capacitor base temperature                                | Temperatur des Gehäusebodens                              |
| t                    | Time  | Zeit  |
| $\Delta t$           | Period  | Zeitraum  |
| t <sub>b</sub>       | Service life (operating hours)                            | Brauchbarkeitsdauer (Betriebszeit)                        |





# $\textbf{Compact} - \textbf{105}~^{\circ}\textbf{C}$

| Symbol         | English                                 | German                               |
|----------------|---|--------------------------------------|
| V              | Voltage                                 | Spannung                             |
| $V_{F}$        | Forming voltage                         | Formierspannung                      |
| $V_{op}$       | Operating voltage                       | Betriebsspannung                     |
| $V_R$          | Rated voltage, DC voltage               | Nennspannung, Gleichspannung         |
| $V_S$          | Surge voltage                           | Spitzenspannung                      |
| $X_{C}$        | Capacitive reactance                    | Kapazitiver Blindwiderstand          |
| $X_L$          | Inductive reactance                     | Induktiver Blindwiderstand           |
| Z              | Impedance                               | Scheinwiderstand                     |
| $Z_T$          | Impedance at temperature T              | Scheinwiderstand bei Temperatur T    |
| $tan \ \delta$ | Dissipation factor                      | Verlustfaktor                        |
| λ              | Failure rate                            | Ausfallrate                          |
| $\epsilon_{0}$ | Absolute permittivity                   | Elektrische Feldkonstante            |
| $\epsilon_{r}$ | Relative permittivity                   | Dielektrizitätszahl                  |
| ω              | Angular velocity; $2 \cdot \pi \cdot f$ | Kreisfrequenz; $2 \cdot \pi \cdot f$ |

### Note

All dimensions are given in mm.



### **Important notes**

The following applies to all products named in this publication:

- 1. Some parts of this publication contain statements about the suitability of our products for certain areas of application. These statements are based on our knowledge of typical requirements that are often placed on our products in the areas of application concerned. We nevertheless expressly point out that such statements cannot be regarded as binding statements about the suitability of our products for a particular customer application. As a rule, EPCOS is either unfamiliar with individual customer applications or less familiar with them than the customers themselves. For these reasons, it is always ultimately incumbent on the customer to check and decide whether an EPCOS product with the properties described in the product specification is suitable for use in a particular customer application.
- 2. We also point out that in individual cases, a malfunction of electronic components or failure before the end of their usual service life cannot be completely ruled out in the current state of the art, even if they are operated as specified. In customer applications requiring a very high level of operational safety and especially in customer applications in which the malfunction or failure of an electronic component could endanger human life or health (e.g. in accident prevention or lifesaving systems), it must therefore be ensured by means of suitable design of the customer application or other action taken by the customer (e.g. installation of protective circuitry or redundancy) that no injury or damage is sustained by third parties in the event of malfunction or failure of an electronic component.
- 3. The warnings, cautions and product-specific notes must be observed.
- 4. In order to satisfy certain technical requirements, some of the products described in this publication may contain substances subject to restrictions in certain jurisdictions (e.g. because they are classed as hazardous). Useful information on this will be found in our Material Data Sheets on the Internet (www.epcos.com/material). Should you have any more detailed questions, please contact our sales offices.
- 5. We constantly strive to improve our products. Consequently, the products described in this publication may change from time to time. The same is true of the corresponding product specifications. Please check therefore to what extent product descriptions and specifications contained in this publication are still applicable before or when you place an order. We also reserve the right to discontinue production and delivery of products. Consequently, we cannot guarantee that all products named in this publication will always be available. The aforementioned does not apply in the case of individual agreements deviating from the foregoing for customer-specific products.
- Unless otherwise agreed in individual contracts, all orders are subject to the current version of the "General Terms of Delivery for Products and Services in the Electrical Industry" published by the German Electrical and Electronics Industry Association (ZVEI).



#### Important notes

7. The trade names EPCOS, CeraDiode, CeraLink, CeraPad, CeraPlas, CSMP, CSSP, CTVS, DeltaCap, DigiSiMic, DSSP, ExoCore, FilterCap, FormFit, LeaXield, MiniBlue, MiniCell, MKD, MKK, MotorCap, PCC, PhaseCap, PhaseCube, PhaseMod, PhiCap, PQSine, SIFERRIT, SIFI, SIKOREL, SilverCap, SIMDAD, SiMic, SIMID, SineFormer, SIOV, SIP5D, SIP5K, TFAP, ThermoFuse, WindCap are **trademarks registered or pending** in Europe and in other countries. Further information will be found on the Internet at www.epcos.com/trademarks.