

Features/Benefits

- Multi-pole and multi-position
- Positive detent
- Panel and PCB mounting
- Enclosed
- RoHS Compliant

Typical Applications

- Ceiling fans
- Industrial equipment
- Portable tools

c**Al**°us

Models Available

Specifications

CONTACT RATING: Q contact material: 5 AMPS @ 125 V AC; 2.5 AMPS @ 250 V AC; 0.5 AMP @ 125 V DC; 1/8 HP @ 125 and 250 VAC (UL/CSA).

See page K-20 for additional ratings.

ELECTRICAL LIFE: 10,000 make-and-break cycles at full load. CONTACT RESISTANCE: Below 10 m Ω typ. initial @ 2-4 V DC,

100 mA, for both silver and gold plated contacts.

INSULATION RESISTANCE: $10^9 \Omega$ min.

DIELECTRIC STRENGTH: 1,000 Vrms min. @ sea level.

INDEXING: 36°-one contact models, 10 position max.; two contact models, 5 position max.

OPERATING & STORAGE TEMPERATURE: -30°C to 95°C

Materials

HOUSING & BUSHING: 6/6 nylon (UL 94V-2).

ACTUATOR: 6/6 nylon (UL 94V-2).

CONTACTS & TERMINALS: Q contact material: Copper, silver plated.

See page K-20 for additional contact materials.

CONTACT SPRING: Music wire or stainless steel.

MOUNTING NUT: Steel, zinc plated.

TERMINAL SEAL: Epoxy.

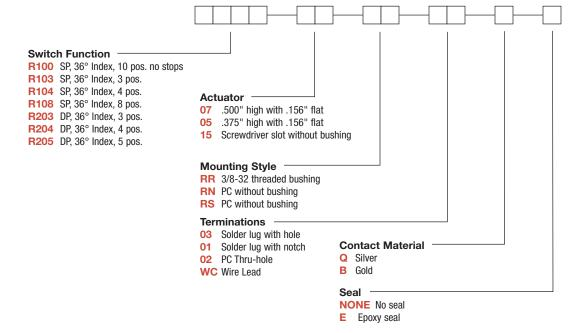
NOTE: Any models supplied with Q or B contact material are RoHS compliant.

NOTE: Specifications and materials listed above are for switches with standard options. For information on specific and custom switches, consult Custome Service Center.

Build-A-Switch

To order, simply select desired option from each category and place in the appropriate box. Available options are shown and described on pages K-19 and K-20. For additional options not shown in catalog, consult Customer Service Center.

K

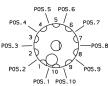




SP MODELS 36° INDEXING							
NO. MODEL NO.		SWITCH FUNCTION	TERMINALS				
	R100	10 Position No Stops	All Terminals				
SP	R103	3 Position	10-1-2-3				
- SF	R104	4 Position	10-1-2-3-4				
	R108	8 Position	10-1-2-3-4-5-6-7-8				

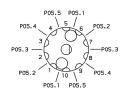
All models **c% us** with all options when ordered with 'Q' contact material.

SP MODELS 36° INDEXING SCHEMATIC

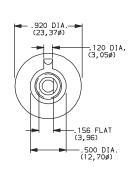


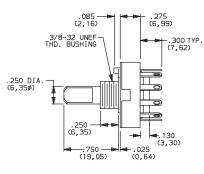
DP MODELS 36° INDEXING						
NO. POLES	MODEL NO.	SWITCH FUNCTION	TERMINALS			
	R203	3 Position	10-1-2-3,5-6-7-8			
DP	R204	4 Position	All Terminals			
	R205	5 Position	All Terminals			

DP MODELS 36° INDEXING SCHEMATIC



NOTE: Break-before-make contacts. Actuators and contacts are shown in position 1. No common terminal is present. Switching function is provided by movable contacts shorting adjacent pairs of stationary contacts.







TERM. NOS.

Part number show: R10007RR03Q

ACTUATOR

07

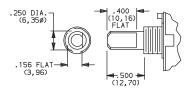
.500" HIGH WITH .156" FLAT

05

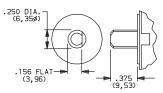
.375" HIGH WITH .156" FLAT

15

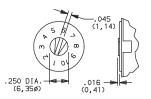
SCREWDRIVER SLOT



Shown with 'RR' mounting style. For mounting styles without bushing, add .250 (6,35) to actuator length.



Shown with 'RN' mounting style.



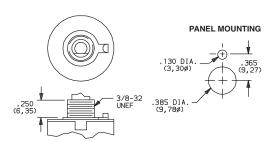
Arrow on actuator marked red (std.). Shown with 'RS' mounting style.





Dimensions are shown: Inch (mm)
Specifications and dimensions subject to change

RS PC SCREWDRIVER SLOT WITHOUT BUSHING







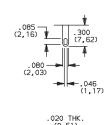




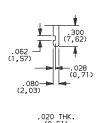
are molded on housing.

Mounting nut included (part number 175000100).

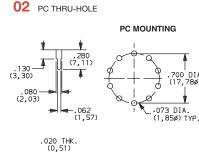
TERMINATIONS

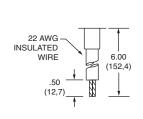


03 SOLDER LUG WITH HOLE



01 SOLDER LUG WITH NOTCH





CONTACT MATERIAL



OPTION CODE	CONTACT AND TERMINAL MATERIAL	RATING		
Q	SILVER ²	POWER	5 AMPS @ 125 V AC; 2.5 AMPS @ 250 V AC; 0.5 AMP @ 125 V DC (UL/CSA); 1/8 HP @ 125 and 250 VAC (UL/CSA).	
В	GOLD ¹	LOW LEVEL/DRY CIRCUIT	0.4 VA MAX. @ 20 V AC or DC MAX.	

^{*} Note: See Technical Data section of this catalog for RoHS compliant and compatible definition and specifications.

 1 CONTACTS & TERMINALS: Copper, with gold plate over nickel plate. 2 CONTACTS & TERMINALS: Copper, silver plated. (Standard with all termination options.)

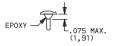
NOTE: Any models supplied with Q, B or G contact material are RoHS compliant.

All models calls with all options when ordered with 'Q' contact material.

SEAL -

NONE NO SEAL

EPOXY SEAL







Specifications and dimensions subject to change