

LIMITRON™ FNQ-R Class CC 600Vac, 1/4-30A, time-delay fuses





Catalog symbol:

FNQ-R-(amp)

Description:

Advanced protection Class CC current-limiting, time-delay fuses.

Specifications:

Ratings

- · Volts
 - 600Vac
 - 300Vdc (15 & 20A)
- Amps 1/4-30A
- IF
 - 200kA Vac RMS Sym.
 - 20kA Vdc (15 & 20A)

Agency information

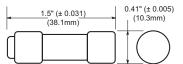
- UL[®] Listed, Std. 248-4, Class CC, Guide JDDZ, File E4273
- CSA® Certified, Class CC CSA, Class 1422-01, File 53787–HRC-MISC
- · CE
- · RoHS compliant*
- * FNQ-R-1/4 not RoHS complaint.

Catalog numbers (amps)					
FNQ-R-1/4	FNQ-R-1-3/10	FNQ-R-3-2/10	FNQ-R-8		
FNQ-R-3/10	FNQ-R-1-4/10	FNQ-R-3-1/2	FNQ-R-9		
FNQ-R-4/10	FNQ-R-1-1/2	FNQ-R-4	FNQ-R-10		
FNQ-R-1/2	FNQ-R-1-6/10	FNQ-R-4-1/2	FNQ-R-12		
FNQ-R-6/10	FNQ-R-1-8/10	FNQ-R-5	FNQ-R-15		
FNQ-R-3/4	FNQ-R-2	FNQ-R-5-6/10	FNQ-R-17-1/2		
FNQ-R-8/10	FNQ-R-2-1/4	FNQ-R-6	FNQ-R-20		
FNQ-R-1	FNQ-R-2-1/2	FNQ-R-6-1/4	FNQ-R-25		
FNQ-R-1-1/8	FNQ-R-2-8/10	FNQ-R-7	FNQ-R-30		
FNQ-R-1-1/4	FNQ-R-3	FNQ-R-7-1/2			

Carton quantity:

Amp rating	Carton qty.
1/4-30	10

Dimensions - in:



Features:

- Provides 10X better current limitation to help prevent equipment damage caused by shortcircuit events
- 200kA interrupting rating complies with NEC® Section 110.9 for today's large capacity systems.
- Fast-acting fuse helps prevent equipment damage caused by short-circuit events.
- Rejection type fuse fits both standard and rejection-style holders.
- The Class CC FNQ-R Limitron fuse meets the needs of control circuit transformer protection.
- FNQ-R fuses can be sized according to NEC® and UL requirements and still allow the high inrush currents, with significantly more timedelay than the UL minimum value of 12 seconds at 200% for Class CC fuses.
- Ideal for critical industrial or commercial applications that have specific current limitation requirements.



Applications:

- · Branch circuits
- · Line protection
- · Small control transformers
- · Industrial control

Recommended fuse blocks and holders:

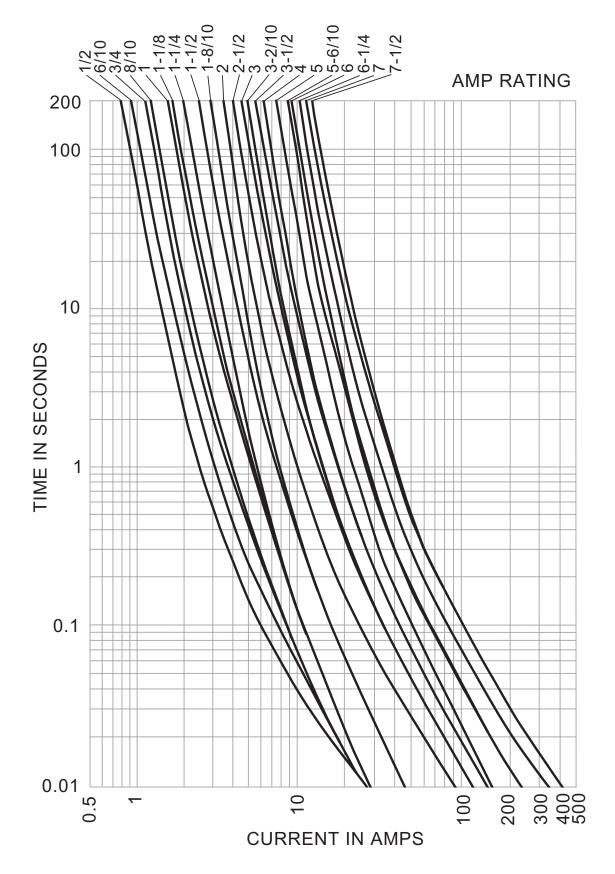
Fuse amps	1-Pole	2-Pole	3-Pole			
Modular open blocks						
0-30	BCM603-1_	BCM603-2_	BCM603-3_			
DIN-Rail holders						
	CHCC1D_	CHCC2D_	CHCC3D_			
0-30	_	_	OPM-NG			
	_	_	OPM-1038_			
	_	_	OPM-1038_SW			
Panel mount holders						
0-30	HPS	_	_			
	HPF	_	_			
In-line holders						
0-30	_	HEY	_			
	HEZ	_	_			

For additional information on Class CC fuse blocks and holders, see data sheets:

- · Modular open blocks # 10241 (BCM)
- DIN-Rail holders No. 3185 (CHCC), No. 1109 (OPM), No. 1102 (OPM-1038), No. 1103 (OPM-1038_SW)
- · Panel mount holders No. 2113 (HPS), No. 2114 (HPF)
- · In-line holders No. 2126 (HEY), No. 2130 (HEZ)

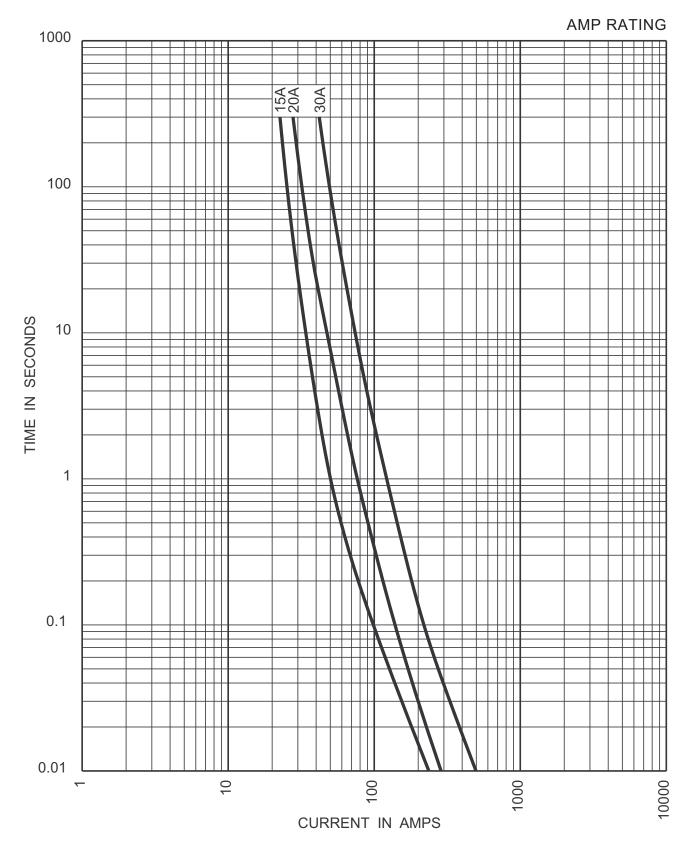
Time-current curves - average melt:

1/2 to 71/2 amps



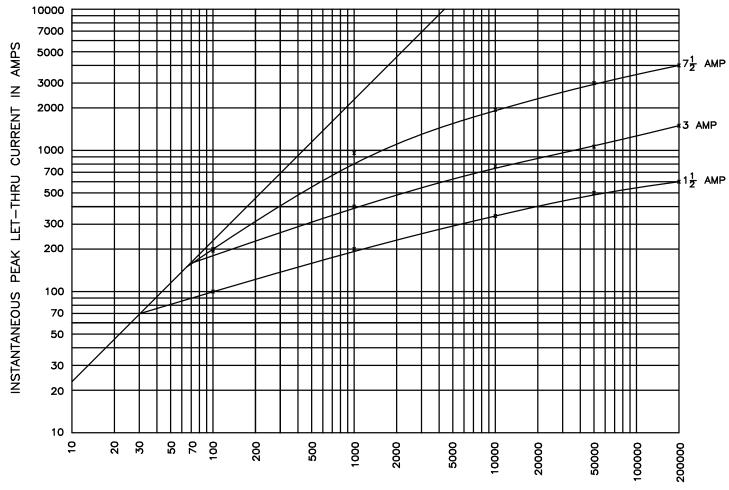
Time-current curves - average melt:

15 to 30 Amps



Current-limitation curves:

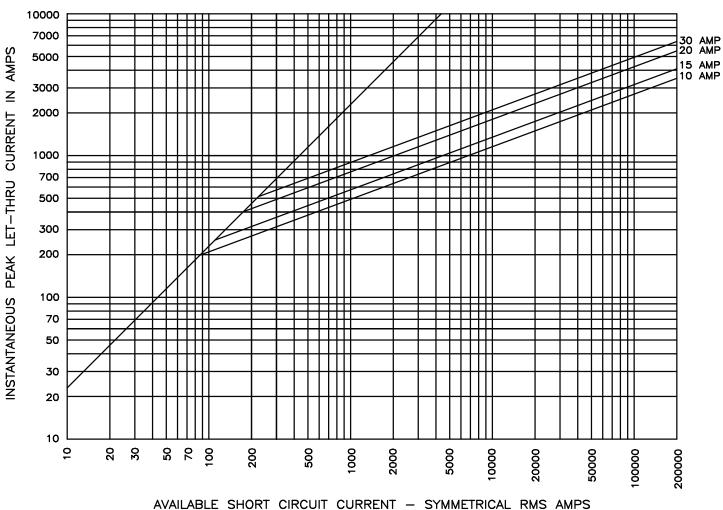
1-1/2 to 7-1/2 amps



AVAILABLE SHORT CIRCUIT CURRENT - SYMMETRICAL RMS AMPS

Current-limitation curves:

10 to 30 amps



The only controlled copy of this data sheet is the electronic read-only version located on the Eaton network drive. All other copies of this document are by definition uncontrolled. This bulletin is intended to clearly present comprehensive product data and provide technical information that will help the end user with design applications. Eaton reserves the right, without notice, to change design or construction of any products and to discontinue or limit distribution of any products. Eaton also reserves the right to change or update, without notice, any technical information contained in this bulletin. Once a product has been selected, it should be tested by the user in all possible applications.

Eaton

1000 Eaton Boulevard Cleveland, OH 44122 Eaton.com

Bussmann Division 114 Old State Road Ellisville, MO 63021 United States Eaton.com/bussmannseries

© 2015 Eaton All Rights Reserved Printed in USA Publication No. 1014 — BU-SB14042 August 2015



