

SAW Filters for Infrastructure Systems

Series/Type: B3662

The following products presented in this data sheet are being withdrawn.

Ordering Code	Substitute Product		Deadline Last Orders	Last Shipments
B39331B3662Z510		2008-02-07	2008-07-31	2008-10-31

For further information please contact your nearest EPCOS sales office, which will also support you in selecting a suitable substitute. The addresses of our worldwide sales network are presented at www.epcos.com/sales.



Ceramic package QCC12

SAW Components B3662
Low-Loss Filter 333,0 MHz

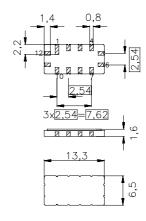
Data Sheet

Features

- IF filter for WLL
- Ceramic SMD package
- Low insertion attenuation

Terminals

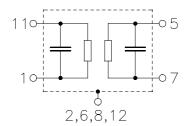
Gold plated



Dimens. in mm, approx. weight 0,4 g

Pin configuration

11	Input
5	Output
1	Input ground
7	Output ground
3, 4, 9, 10	Ground
2, 6, 8, 12	Case ground



Туре	Ordering code		Packing according to		
B3662	B39331-B3662-Z510	C61157-A7-A55	F61074-V8026-Z000		

Electrostatic Sensitive Device (ESD)

Maximum ratings

Operable temperature range	T_{A}	-40 / +85	°C
Storage temperature range	$T_{\rm stg}$	-45 / +85	°C
DC voltage	$V_{\rm DC}$	0	V
Source power	P_{s}	10	dBm



SAW Components B3662

333,0 MHz **Low-Loss Filter**

Data Sheet

Characteristics

Operating temperature:

 $T_{\rm A} = -45 \dots +85 \,^{\circ}{\rm C}$ $Z_{\rm S} = 50 \,\Omega$ and matching network $Z_{\rm L} = 50 \,\Omega$ and matching network Terminating source impedance: Terminating load impedance:

		min.	typ.	max.	
Center frequency	$f_{\mathbb{C}}$	332,88	333,04	333,12	MHz
Minimum insertion attenuation	α_{min}	_	7,5	9,0	dB
Passband width					
$\alpha_{rel} \leq 3.0 \text{ dB}$	$B_{3.0dB}$	0,62	0,66	_	MHz
$\alpha_{rel} \leq 20,0 \text{ dB}$	B_{20dB}	_	1,42	1,5	MHz
$\alpha_{rel} \leq 30,0 \text{ dB}$	B_{30dB}	_	1,65	1,7	MHz
$\alpha_{rel} \leq 40,0 \text{ dB}$	B_{40dB}	_	1,83	1,9	MHz
$\alpha_{rel} \leq 50,0 \text{ dB}$	B_{50dB}		5,0	6,0	MHz
Group delay ripple (p-p)					
332,72 333,25 MHz		_	400	500	ns
332,69 333,31 MHz			400	650	ns
Triple Transit Suppression		30	31	_	dB

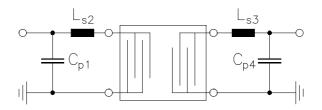


SAW Components B3662

Low-Loss Filter 333,0 MHz

Data Sheet

Matching network (element values may depend on pcb layout)



 $C_{p1} = 15 pF$

 $L_{s2} = 18 \text{ nH}$

 $L_{s3} = 12 \text{ nH}$

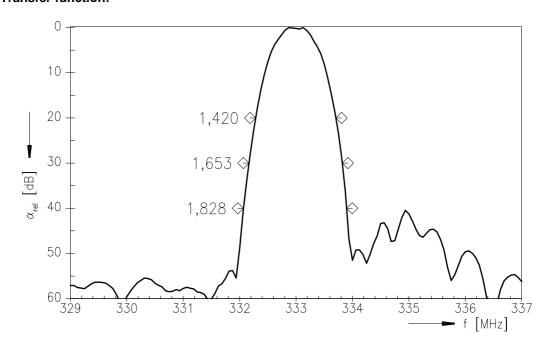
 $C_{p4} = 18 pF$



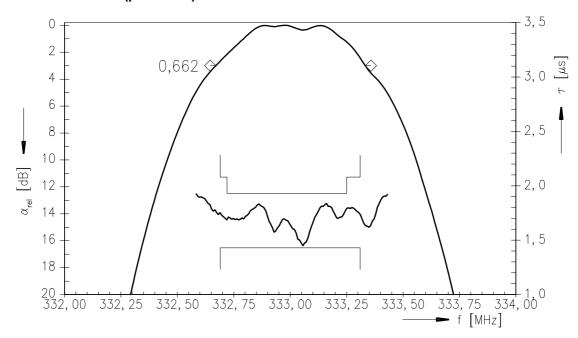
SAW Components B3662
Low-Loss Filter 333,0 MHz

Data Sheet

Transfer function:



Transfer function (pass band):





SAW Components B3662
Low-Loss Filter 333,0 MHz

Data Sheet

Published by EPCOS AG Surface Acoustic Wave Components Division, OFW E NK P.O. Box 80 17 09, D-81617 München

© EPCOS AG 1999. All Rights Reserved.

As far as patents or other rights of third parties are concerned, liability is only assumed for components per se, not for applications, processes and circuits implemented within components or assemblies.

The information describes the type of component and shall not be considered as assured characteristics.

Terms of delivery and rights to change design reserved.

For questions on technology, prices and delivery please contact the sales offices of EPCOS AG or the international representatives.

Due to technical requirements components may contain dangerous substances. For information on the type in question please also contact one of our sales offices.