

DIN-Rail EMC/RFI Filter with Minimum Leakage Current

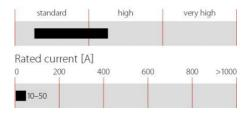


- Compact state-of-the-art filter concept
- I Light weight plastic enclosure design
- Minimized filter leakage current
- I Hinged safety covers
- Revolutionary embedded filter terminals
- Chassis or DIN-rail mounting option
- Selectable performance level
- Environmental friendly design without potting compound



Performance indicators

Attenuation performance



Technical specifications

Design corresponding to	UL 1283, CSA 22.2 No. 8 1986, IEC/EN 60939	
Flammability corresponding to	UL 94 V-2 or better	
High potential test voltage	P -> E 2000 VAC for 2 sec (HL types)	
	P -> P 2250 VDC for 2 sec	
	P -> E 3000 VDC for 2 sec (HP types)	
Maximum continuous operating voltage	3x 520/300 VAC	
MTBF @ 50°C/400V (Mil-HB-217F)	>200,000 hours	
Operating frequency	dc to 60 Hz	
Overload capability	4x rated current at switch on,	
	1.5x rated current for 1 minute, once per hour	
Protection category	IP00 (protection according to VBG 4)	
Rated currents	10 to 50 A @ 50 °C	
Temperature range (operation and storage)	-25 °C to +100 °C (25/100/21)	

Approvals







Design protected by European patent (EP 1727280)

Features and benefits

- FN 3025 filters are designed for traditional chassis mounting
- For extra fast installation, FN 3026 filters can comfortably be snapped-in on TS 35 DIN-rails
- Two different performance levels are of- fered (L types, P types). The suitable filter can be selected by choosing the required performance level, the admissible leakage current and the preferred installation style
- A plastic housing and a metal ground plate are cleverly combined to get the lowest possible product weight without compromizing EMC behavior
- The embedded jump-terminal system from Schaffner guarantees user-friendly hand- ling as well as fast and reliable electrical connection
- Captive hinged protective covers contri- bute to overall safety by offering protection against unintended contact with life con- ductors. They are included in the standard delivery package without causing extra cost
- Very low leakage current values make these filter ranges ideally suitable for use in Japanese electricity networks as well as in applications which set value on safety and reliability

Typical applications

- Applications with the requirement for extremely compact filter solutions
- Applications with tough leakage current requirements or sensitive earth leakage detectors
- Applications with insufficient internal filtering or moderate interference levels
- Automation equipment
- Motor drives and servo drives with short motor
- Applications including stepping motors
- Semiconductor manufacturing equipment
- | Electrical cabinets
- Three-phase power supplies
- Medical equipment (not patient-coupled)

Filter selection table

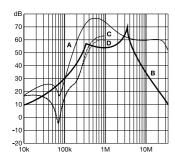
Filter	Rated current @ 50 °C (40 °C)	Typical drive power rating*	Leakage current** @ 480 VAC/50 Hz	Power loss @ 25 °C/50 Hz	Input/Output connections	Weight
	[A]	[kW]	(mA)	[W]	E	[kg]
FN 3025HL-10-71	10 (10.7)	5.5	0.4	4.8	-71	0.52
FN 3025HL-20-71	20 (21.4)	11	0.4	6.2	-71	0.52
FN 3025HL-30-71	30 (32.1)	18.5	0.4	7.0	-71	0.54
FN 3025HL-50-72	50 (53.5)	30	0.4	10.5	-72	0.93
FN 3025HP-10-71	10 (10.7)	5.5	2.5	4.8	-71	0.52
FN 3025HP-20-71	20 (21.4)	11	2.5	6.2	-71	0.52
FN 3025HP-30-71	30 (32.1)	18.5	2.5	7.0	-71	0.54
FN 3025HP-50-72	50 (53.5)	30	2.5	10.5	-72	0.93
FN 3026HL-10-71	10 (10.7)	5.5	0.4	4.8	-71	0.56
FN 3026HL-20-71	20 (21.4)	11	0.4	6.2	-71	0.56
FN 3026HL-30-71	30 (32.1)	18.5	0.4	7.0	-71	0.58
FN 3026HL-50-72	50 (53.5)	30	0.4	10.5	-72	0.98
FN 3026HP-10-71	10 (10.7)	5.5	2.5	4.8	-71	0.56
FN 3026HP-20-71	20 (21.4)	11	2.5	6.2	-71	0.56
FN 3026HP-30-71	30 (32.1)	18.5	2.5	7.0	-71	0.58
FN 3026HP-50-72	50 (53.5)	30	2.5	10.5	-72	0.98

- * Calculated at rated current, 480 VAC and cos phi = 0.8. The exact value depends upon the efficiency of the drive, the motor and the entire application.
- ** Maximum leakage under normal operating conditions. Note: if two phases are interrupted, worst case leakage could reach up to 10 times higher levels (at 520 VAC/60 Hz).

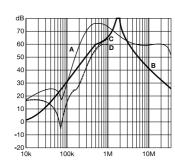
Typical filter attenuation

Per CISPR 17; A = 50 Ω /50 Ω sym; B = 50 Ω /50 Ω asym; C = 0.1 Ω /100 Ω sym; D = 100 Ω /0.1 Ω sym

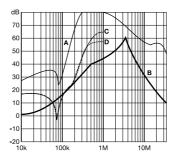
10 and 20 A HL types



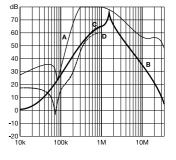
10 and 20 A HP types



30 and 50 A HL types




30 and 50 A HP types



3 EMC/EMI Products

Schaffner Group Datasheets 2014

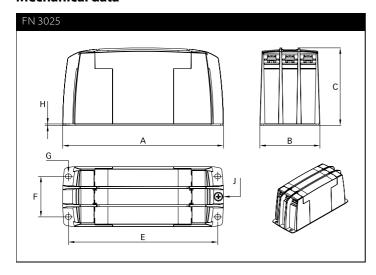
Installation

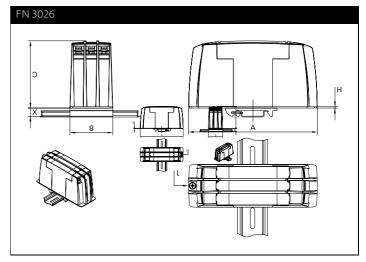


FN 3025/FN 3026 are delivered with closed plastic covers and unfastened terminals. To install the filter please proceed as follows:

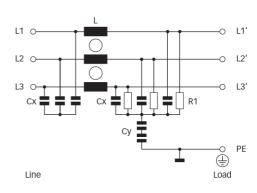
- Mount the filter on a metal surface with four screws or snap it onto a TS 35 DIN- rail.
- I First connect the green/yellow wire to the earth stud of the filter.
- I Gently lift the two hinged plastic covers.
- Connect phase wires with cable lugs by pushing down and tightening the screws.
- Please note the torque recommendation on top of the filter
- Push the covers back into their locked position to finish the filter installation.

Mechanical data





Typical electrical schematic



4 EMC/EMI Products Schaffner Group Datasheets 2014

Dimensions

	FN 3025				FN 3026			
	10 A	20 A	30 A	50 A	10 A	20 A	30 A	50 A
Α	150	150	150	177	150	150	150	177
В	50	50	50	65	50	50	50	65
c	78	78	78	84	78	78	78	84
E	140	140	140	162				
F	32	32	32	44				
G	4.3 x 5.5	4.3 x 5.5	4.3 x 5.5	5.3 x 6.5				
н	1.5	1.5	1.5	1.5	1.5	1.5	1.5	1.5
J	M4	M4	M4	M5	M4	M4	M4	M5
X					9.7	9.7	9.7	9.7

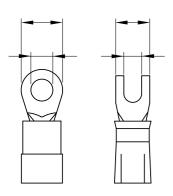
All dimensions in mm; 1 inch = 25.4 mm Tolerances according: ISO 2768-m / EN 22768-m

Filter input/output connector cross sections

	-71 (10A)	-71 (20A)	-71 (30A)	-72 (50A)
Flex wire	1.3-2.5 mm ²	4-6 mm ²	8-10mm ²	16-20mm ²
AWG type wire	AWG 16-AWG 13	AWG 12-AWG 10	AWG 8-AWG 7	AWG 5-AWG 4
Ring/fork lug (W/d)*	max. 11 mm (9.5 mm)/	max. 11 mm (9.5 mm)/	max. 11 mm (9.5 mm)/	max. 16.5 mm (15 mm)/
	min. Ø 4.3 mm**	min. Ø 4.3 mm**	min. Ø 4.3 mm**	min. Ø 5.3 mm**
Recommended torque	1.0-1.2 Nm	1.0-1.2 Nm	1.0-1.2 Nm	1.9-2.2 Nm

^{*} Schaffner recommends the use of insulated and UL-recognized ring lugs or fork lugs of the appropriate size.

Please visit <u>www.schaffner.com</u> to find more details on filter connectors.



^{**} Specification in () relates to earth connector.